EM4T II Energy Meter for On-Board Traction applications







Energy Measurement for On-Board Applications: EM4T II

With the liberalization and/or privatization of some of the major rail networks, the opportunity for traction units to cross national boundaries now exists, using both the installed base of rail and planned rail networks.

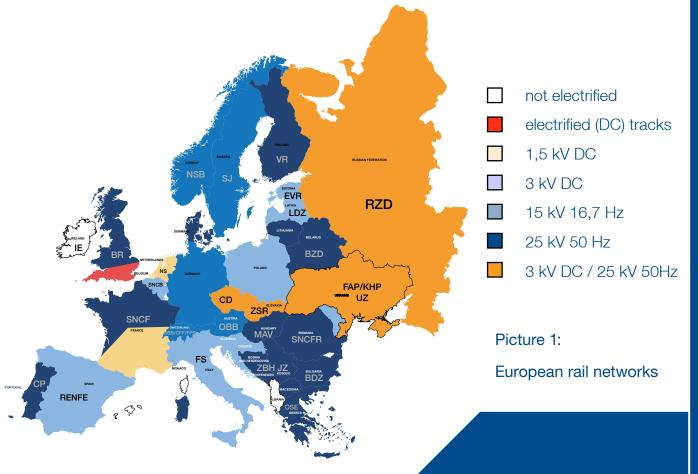
This gave train designers the daunting task to develop multi-system locomotives to be used on the different existing networks.

These prime movers would be needed to operate on the different supply networks of bordering countries along the route without requiring an equipment exchange at the regional or network supply border.

Today, it is therefore technically possible to transfer people or goods throughout Europe, from Norway to Sicily for example, without any physical exchange of the locomotive (Picture 1). Changes in the Energy Markets in the form of deregulation and increased competition for large user contracts brought potential benefits for those willing to negotiate for their electrical traction supply requirements.

This negotiation however requires greater knowledge and understanding of the load profile of bulk supply points in one of the harshest electrical environments – the traction supply.

With the energy meter from LEM, the data for the precise calculation of both supplied and regenerated energy for billing purposes can be accomplished on the train, independently of the energy supplier.



The second generation of universal energy meters for traction especially designed for on-board applications

With the EM4T II energy meter, LEM introduced the second generation of universal energy meters for electric traction units with the authorization for billings. Thanks to the advanced capability (such as input channels to connect any actual available current and voltage transducer



Siemens Train



or transformer) of the EM4T II, it is used both in new multi-system locomotives and for retrofitting to all types of electrical already in operation. rail vehicles Recently, the new EN 50463 standards define characteristics of energy measurement function (EMF) as well as transducers for current and voltage DC or AC measurement used for EMF. This evolution led LEM to upgrade EM4T to the latest model: EM4T II.

EM4T II - The load profile provider

EM4T II is a single energy meter complying to all the requirements of EN 50463-x & EN 50155 standards for metering and On-Board use, and thus satisfies the requirements of EC Decision 2011/291/EC (TSI "Locomotives and passenger rolling stock").

EM4T II processes signals from the transformer and electronic converter systems for current and voltage to calculate energy values which are stored as load profile information.

In this load profile (set and stored in intervals of 1, 2, 3, 5, 10 or 15 minutes period length according to the user), the primary energy (delta) values are recorded together with data such as:

- Date and time stamp
- Events
- Train identification numbers
- Absolute energy values for consumption and regeneration of active and reactive energy
- Frequency of the network (16.7 Hz, 50 Hz, 60 Hz or DC)
- Additional "user" load profile like the voltage with a shorter time interval (feature coming in a second design step)
- Position of the train at the time the load profile was stored and/or the event arose
- Further functions, such as voltage detection can be set.

The measured energy information includes separately the consumed and regenerated active and reactive energy and is stored in the load profile memory (at 5 minutes period length) for at least 300 days.

The input variables - current and voltage - are connected to the measuring circuits of the EM4T II via differential inputs (Picture 2 and 3), designed for connection of all current and voltage transducers/ transformers currently available on the market.

Four input channels are proposed for metering of both DC and AC signals of any existing traction network (see chart 1).

The EM4T II is suitable for usage in multi-system vehicles. Supply systems 25 kV 50/60 Hz and 15 kV 16.7 Hz, or either 600 V DC, 750 V DC, 1.5 kV DC or 3 kV DC are covered. A system change is detected by the energy meter and stored in the load profile.

The requirements for current measurement at this level can be diverse.

A large aperture transducer is appropriate when the primary conductor is highly isolated to support the high level of voltage (15 to 25 kV AC as nominal level): LEM's ITC Transducer Series is of this category.

For the DC networks, the transducer's inherent isolation properties are adequate.

Analog to Digital Sigma-Delta conversion processors suppress high frequency disturbances in all channels, enhancing even further the capacity to handle the often rapid supply transitions within traction supplies.

The microprocessor reads the sampled values and calculates the real energy in adjustable intervals (standard value = 5 min). The results are then saved in flash memory (a special variant of an EEPROM).

The signals from 2 AC and 2 DC input channels (each for U- and I- input) are used to calculate the energy values. The high-accuracy measurement of the energy value is guaranteed by the digitally sampled signal converter implemented, providing the highest level of temperature and long-term stability.

Optionally, the EM4T II for DC measurement is available in a version with a single voltage input and up to three current inputs to measure the energy consumption for vehicles with multiple power supply points.

The EM4T II has a dedicated RS232 interface input for receiving serial GPS-data messages according to NMEA 0183, including the location data of the energy consumption point. It synchronizes also the internal clock of the meter using the obtained time information.

A log book in full conformity with EN 50463-3 is stored in the EM4T II. This log book information contains e.g. loss and gain of the operating voltage, power up/power down events of the supply voltage, clock synchronization, and the modification of parameters influencing the energy calculating.

Identification data of the vehicle or train are also stored and can be retrieved separately. The selfluminous display of the EM4T II shows cyclically all relevant energy and status information without required operations of a mechanical or optical button.

All measured and stored data can be read out via the RS-type interface (via modem or local).

The interface versions RS232, RS422 or RS485 are available. The applied data communications protocol is IEC 62056-21 and is therefore easily adaptable by all common remote reading systems. In the next version, the EM4T II will also provide an Ethernet-interface.

The supply voltage is selectable between 24 V and 110 V. Optionally, the EM4T II offers a power supply of 12 V for a communication unit (modem).

The operating conditions (considering EMC, temperature, vibration, etc.) meet the special requirements for traction use, including EN 50155, EN 50121-3-2, EN 50124-1, and EN 61373. The compact and fire-retardant enclosure provides protection against the ingress of moisture or foreign objects according IP 65.

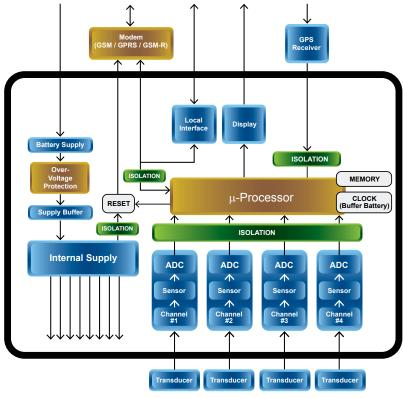
EM4T II

Energy meter for On-Board Traction

- Data recording according to EN 50463-x
- Accuracy 0.5R according to EN 50463-2
- Multi-System capability for DC, 16.7 Hz, 50 Hz, 60 Hz
- Supply systems according to EN 50163: 25 kV 50 Hz, 15 kV 16.7 Hz, 600 V DC, 750 V DC, 1.5 kV DC, 3 kV DC
- Measurement of consumed and regenerated active and reactive energy
- For DC optionally with up to 3 DC current channels
- Input for GPS receiver
- Load profile recording including location data
- RS-type interface for data communication
- Ethernet-interface (Available in the next version)

Version	Channel 1	Channel 2	Channel 3	Channel 4
AC	AC-voltage	AC-current		
ACDC	AC-voltage	AC-current	DC-voltage	DC-current
DC	DC-voltage	DC-current		
DCDC	DC-voltage	DC-current	DC-current	
DCDCDC	DC-voltage	DC-current	DC-current	DC-current

Chart 1: EM4T II possible configurations for inputs



Picture 3: Block diagram of the LEM energy meter

Standards & Regulations

The EM4T II has been designed to comply with the following standards and regulations (excerpt)

EN 50463-x (2012)	Railway application –	
	Energy measurement on board trains	
EN 50155 (2007)	Railway applications –	
	Electronic equipment used on rolling stock	
EN 50121-3-2 (2006)	Railway applications - Electromagnetic compatibility -	
	Part 3-2: Rolling stock – Apparatus	
EN 61373 (2010)	Railway applications - Rolling stock equipment -	
	Shock and vibration tests	
EN 50124-1 (2001)	Railway applications – Insulation coordination –	
	Part 1: Basic requirements	
IEC 62056-21 (2002)	Electricity metering - Data exchange for meter reading,	
	tariff and load control - Part 21: Direct local data	
	exchange	



ITC 2000...4000-S FAMILY Better than Class 0.5R current measurement High temperature stability



Part of high voltage frame of a multi-system locomotive with the positions needed for current & voltage measurement

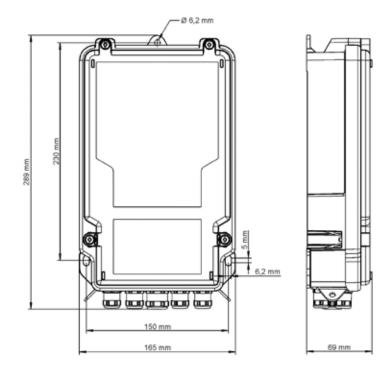


DV-VOLTAGE FAMILY 1200 to 4200 V_{RMS} One unique compact package Class 0.5R accuracy - Low thermal drift

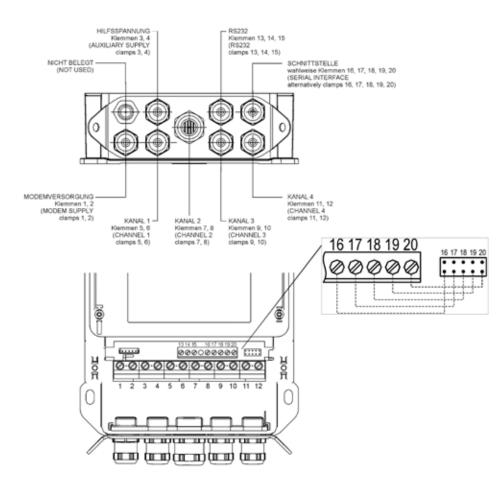
Technical Data EM4T II

Measuring input channels	 4 galvanic isolated inputs for connection of U- and I-sensors (either for AC, DC or ACDC), 		
	or		
	 for connection of one U-sensor (DC) and up to three I-sensors (DCDCDC) 		
Measuring ranges			
Rated voltage (secondary)	AC: 70 – 300 V or 17.9 – 100 mA		
	DC: 17.9 – 100 mA		
Rated current (secondary)	AC: 1 – 5 A or 25 – 1000 mA		
	DC: 25 – 2000 mA		
Accuracy	Class 0.5R (acc. to EN 50463-2)		
Sampling interval	4800 Hz		
Load profile	• Recording of consumed and regenerated active and reactive energy		
	units kWh or kvarh		
	recording period length min. 1 minute		
	 recording of location and status information acc. to EN 50463-3 		
	 memory depth at least 60 days (for 1 minute period length) 		
Clock accuracy	< 20 ppm		
Interfaces	• 1 x RS-interface (bidirectional, RS232, RS422 or RS485) with 2 connections in parallel (screw terminals and pin header), e.g. for modem connection; data protocol according to EN 50463-3 and IEC 62056-21		
	• 1 x RS232 (unidirectional) for registration of GPS- data telegrams according to NMEA 0183		
Display	LCD, self-luminous, letter height approx. 4 mm		
Degree of protection	IP 65		
Supply voltage	24 – 110 V (acc. to EN 50155),		
	power consumption (without modem) 3 W		
Supply voltage for modem	12 V, continuous load 3 W, peak value 6 W		
(optional)	Daily modem reset by EM4T II		
Temperature ranges	Operating temperature: -40 °C - +75 °C		
	Storage temperature: -40 °C – +85 °C		
Dimensions	approx. 165 x 289 x 70 mm (W x H x D)		
Weight	approx. 1.5 kg		

Dimensions EM4T II



Terminal block and connections

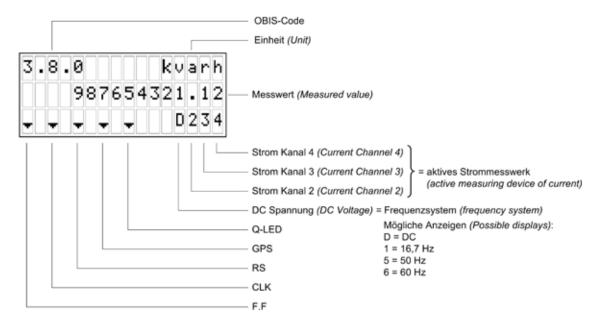


Connection EM4T II

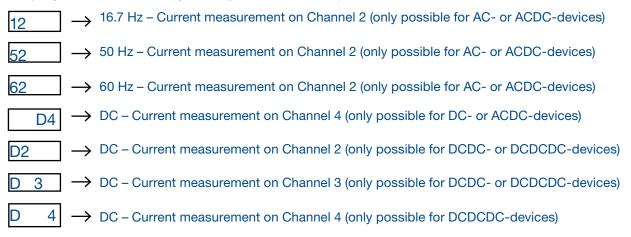
Connectors

13 – GPS (in) - RS232-TxD	16 – RS232-n.c.	RS485-n.c.	RS422-A
14 – GPS (in) - RS232-RxD	17 – RS232-n.c.	RS485-n.c.	RS422-B
15 – GPS (in) - RS232-GND	18 – RS232-TxD	RS485-B	RS422-B'
	19 – RS232-RxD	RS485-A	RS422-A'
	20 – RS232-GND	RS485-GND	RS422-GND
1 – U_Modem + (out)	5 – CH1/U-AC high	9 – CH3/U-DC high	
2 – U_Modem - (out)	6 – CH1/U-AC low	10 – CH3/U-DC low	
3 – U_Batt + (in)	7 – CH2/I-AC high	11 – CH4/I-DC high	
4 – U_Batt - (in)	8- CH2/I-AC low	12 – CH4/I-DC low	

Display layout



Display of used mains system (possible values):



Data Sheet

10





5 Year Warranty on LEM Transducers

We design and manufacture high quality and highly reliable products for our customers all over the world.

We have delivered several million current and voltage transducers since 1972 and most of them are still being used today for traction vehicles, industrial motor drives, UPS systems and many other applications requiring high quality standards.

The warranty granted on LEM transducers is for a period of 5 years (60 months) from the date of their delivery (not applicable to Energy-meter product family for traction and automotive transducers where the warranty period is 2 years).

During this period LEM shall replace or repair all defective parts at its' cost (provided the defect is due to defective material or workmanship).

Additional claims as well as claims for the compensation of damages, which do not occur on the delivered material itself, are not covered by this warranty.

All defects must be notified to LEM immediately and faulty material must be returned to the factory along with a description of the defect.

Warranty repairs and or replacements are carried out at LEM's discretion.

The customer bears the transport costs. An extension of the warranty period following repairs undertaken under warranty cannot be granted.

The warranty becomes invalid if the buyer has modified or repaired, or has had repaired by a third party the material without LEM's written consent.

The warranty does not cover any damage caused by incorrect conditions of useand cases of force majeure.

No responsibility will apply except legal requirements regarding product liability. The warranty explicitly excludes all claims exceeding the above conditions.

Geneva, 21 June 2011

François Gabella President & CEO LEM

June 2011/Version 1

0

Austria and CEE LEM Deutschland GmbH, Office Austria Concorde Business Park 2/F/6 A-2320 Schwechat Tel. +43 1 706 56 14-10 Fax +43 1 706 56 14-30 e-mail: tbu@lem.com

Belarus and Baltic Republics

DACPOL Sp. z. o. o. ul. Pulawska 34 PL-05-500 Piaseczno Tel. +48 22 7035100 Fax +48 22 7035101 e-mail: dacpol@dacpol.com.pl

BeNeLux

LEM Belgium sprl-bvba Egelantierlaan, 2 B-1851 Humbeek Tel. : +32 22 70 30 84 Fax : +32 22 70 30 85 e-mail : Ibe@lem.com

Bosnia, Croatia, Herzegovina, Serbia and Slovenia

Proteus Electric S.r.l. Via di Noghere 94/1 I-34147 Muggia-Aquilinia Tel. +39 040 23 21 88 Fax +39 040 23 24 40 e-mail: dino.fabiani@ proteuselectric.it

Bulgaria, Hungary

ineltron GmbH Hugenottenstr. 30 D-61381 Friedrichsdorf Tel.: +36 70 3666055 Tel.: +49 (0)6172 598809 Fax.:+49 (0)6172 75933 email: i.laszlo@ineltron.hu

Brazil

<u>0</u>

AMDS4 Imp. Exp. e Com. de Equip. Elétricos Ltda. Rua Dr. Ulhôa Cintra, 489, Piso Superior, Centro 13800-061 Moii Mirim - São Paulo - Brazil Tel. +55 19 3806 1950 / 8509 Fax +55 19 3806 8422 e-mail: jeduardo@amds4.com.br

Australia and New Zealand Fastron Technologies Pty Ltd. 25 Kingsley Close Rowville - Melbourne Victoria 3178 Tel. +61 3 9763 5155 Fax +61 3 9763 5166 e-mail: sales@fastron.com.au

China

ASIA

LEM Electronics (China) Co., Ltd. No. 28, Linhe Str., Linhe Industrial Development Zone Shunyi District, Beijing, China Post code : 101300 Tel. +86 10 89 45 52 88 Fax +86 10 80 48 43 03 +86 10 80 48 31 20 e-mail: bjl@lem.com

LEM Electronics (China) Co., Ltd. Hefei Office, R804, Qirong Building, No. 502 Wangjiang West Road, High-tech Zone Hefei, Anhui, 230022 P.R. China Tel. +86 551 530 9772 Eax. +86 551 530 9773 e-mail: bjl@lem.com

Czech Republic, Slovakia

Israel

Application PO Box 18247 IL- Tel Aviv 611 81

Ofer Levin Technological

Tel.+972 3 5586279

Fax +972 3 5586282

e-mail: ol_teap@netvision.net.il

via V. Bellini, 7 I-35030 Selvazzano Dentro, PD

Italy LEM Regional Office Italy

Tel. +39 049 805 60 60 Fax +39 049 805 60 59

e-mail: lit@lem.com

DACPOL Sp. z o.o. ul. Pulawska 34

PL-05-500 Piaseczno Tel. +48 22 7035100

Fax +48 22 7035101

e-mail: dacpol@dacpol.com.pl

Centro Empresarial S. Sebastião Rua de S. Sebastião Lt 11 n.º 10,

2635-448 Rio de Mouro

Tel. +351 214 309 320

Fax. +351 214 309 299

e-mail: qenergia@qenergia.pt

Poland

Portugal

Albarraque

Portugal

QEnergia, Lda

ofer.levin@tec-apps.co.il

PE & ED, spol. s r.o. Koblovska 101/23 CZ-71100 Ostrava Tel. +420 596 239 256 Fax +420 596 239 531 e-mail: peedova@peed.cz

Finland ETRA Electronics Oy

Lampputie 2 FI-00740 Helsinki Tel. +358 207 65 160 Fax +358 207 65 23 11 e-mail: markku.soittila@etra.fi

Field Applications Engineer Mr. Pasi Leveälahti Kausantie 668, 17150 Urajärvi Tel. +358 50 5754435 Fax +358 37667 141 e-mail: pli@lem.com

France LEM France Sarl

15, avenue Galois F. 92340 Bourg-La-Reine Tel. +33 1 45 36 46 20 Fax +33 1 45 36 06 16 e-mail: lfr@lem.com

Germany

LEM Deutschland GmbH Frankfurter Strasse 74 D-64521 Gross-Gerau Tel. +49 6152 9301 0 Fax +49 6152 8 46 61 e-mail: info-lde@lem.com

South Africa Denver Technical Products Ltd. P.O. Box 75810 SA-2047 Garden View Tel. +27 11 626 20 23 Fax +27 11 626 20 09 e-mail: denvertech@pixie.co.za

LEM Electronics (China) Co., Ltd.

Hualian Development Mansion.

Changning District Shanghai, 200052, P.R. China

LEM Electronics (China) Co., Ltd.

R1205, LianTai Mansion, Zhuzilin

Shennan Avenue, Futian District, Shenzhen 518040 P.R. China

LEM Electronics (China) Co., Ltd.

Shanghai Office, R510,

No. 728 Xinhua Road

Tel. +86 21 3226 0881

Fax +86 21 5258 2262

Tel. +86 755 3334 0779 +86 755 3336 9609

Fax. +86 755 3334 0780

Jingiao International Plaza

No. 50, Technology Road

High-Tech District, Xi'an,

Tel. +86 29 8833 7168

Fax +86 29 8833 7158 e-mail: bjl@lem.com

Shanxi, 710075 P.R. China

e-mail: bil@lem.com

Xi'an Office

R703, Tower B

e-mail: bjl@lem.com

Shenzhen Office

Milwaukee, WI 53224 1194 Toll free: 800 236 5366 Tel. +1 414 353 0711 Fax +1 414 353 0733 e-mail: lus@lem.com

> India LEM Management Services Sarl-India Branch Office Mr. Sudhir Khandekar Level 2, Connaught Place, Bund Garden Road, Pune-411001 Tel. +91 20 4014 7575 Mobile +91 98 3313 5223 e-mail: skh@lem.com

GLOBETEK No.739, 13th Cross, 7th Block, Jayanagar, Bengaluru-560070 Karnataka. INDIA Tel. +91 80 2677 1770 Fax. +91 80 2677 1777 e-mail: sales@globetek.in

Japan LEM Japan K.K. 2-1-2 Nakamachi J-194-0021 Machida-Tokyo Tel. +81 42 725 81 51 Fax +81 42 728 81 19 e-mail: ljp@lem.com

Romania

SYSCOM -18 Srl. Calea Plevnei 139B Sector 6 RO-060011 Bucharest Tel. +40 21 310 26 78 Fax +40 21 316 91 76 e-mail: george.barbalata@ syscom18.com

Russia

LEM Russia LLC, Central Office Str. Staritskoye shosse,15 170040 Tver / Russia Tel./fax: + 7 4822 655672.73 e-mail: lru@lem.com

Scandinavia

LEM Deutschland GmbH Filial Denmark Christian X's Allé 168 2800 Lyngby, Denmark Tel. +45 60 43 1953 e-mail: kck@lem.com

Spain LEM France Sarl

15, avenue Galois F-92340 Bourg-la-Reine Tel. +34 93 886 02 28 Fax +34 93 886 60 87 e-mail: slu@lem.com

Switzerland SIMPEX Electronic AG Binzackerstrasse 33 CH-8622 Wetzikon Tel. +41 44 931 10 30 Fax +41 44 931 10 31 e-mail: contact@simpex.ch LEM International SA 8, Chemin des Aulx P.O. Box 35 CH-1228 Plan-les-Quates Tel. +41 22 706 11 11 Fax +41 22 794 94 78 e-mail: Isa@lem.com

Turkey

Özdisan Electronik Pazarlama DES Sanayi Sitesi 104.Sok.A07 Blok Nº:02 TR-34776 Y.Dudullu Umraniye / Istanbul Tel. +90 216 420 1882 Fax +90 216 466 3686 e-mail: ozdisan@ozdisan.com

Ukraine "SP DACPOL" Co Ltd. Snovskaya str., 20 UA-02090, KIEV, UKRAINE Tel. +380 44 501 93 44 Fax +380 44 502 64 87 e-mail: kiev@dacpol.com

United Kingdom and Eire LEM Regional Office UK A Branch of LEM Deutschland Mest Lancs Investment Centre Suite 10, Maple view Whitemoss Business Park Skelmersdale, Lancs WN8 9TG Tel. +44 (0)1942 388 440 Fax +44 (0)1942 388 441 e-mail: luk@lem.com

Young Woo Ind., Co. #608 Penterium IT Tower, 282 Hakeui-ro, Dongan-gu, Anyang-si, Gyeonggi-do South Korea, 431-810 Tel. +82 31 266 8856 Fax +82 31 266 8857 e-mail: info@ygwoo.co.kr

Taiwan

POWERTRONICS CO. LTD The Tapei SUN-TECH Technology Park 10th Floor, No. 205-2, Section 3, Beixin Road, Xindian City, Taipei County 23143, Taiwan, R. O. C. Tel. +886 2 7741 7000 Fax +886 2 7741 7001 e-mail: sales@powertronics.com.tw

Tope Co., Ltd. 3F-4, 716 Chung Cheng road Chung Ho City, Taipei Hsien, Taiwan 235, R.O.C Tel. +886 2 8228 0658 Fax +886 2 8228 0659 e-mail: tope@ms1.hinet.net

LEM International SA 8, Chemin des Aulx, P.O. Box 35 CH-1228 Plan-les-Ouates Tel. +41 22 706 11 11, Fax +41 22 794 94 78 e-mail: Isa@lem.com; www.lem.com

Publication PTE140301/3 (03.14 - 1 - IPCX/FR)

Distributor

LEM Japan K.K. Nagoya Sales Office 1-14-24-701 Marunouchi, Naka-ku, Nagoya 460-0002 Japan Tel. +81 52 203 8065 Fax +81 52 203 8091

e-mail: ljp@lem.com

Korea LEM Korea Branch D-Cube City, Office Tower 15F, #662 Gyeongin-Ro, Guro-Gu, Seoul, 152-706 Korea Tel. +82 10 7150 2450 Fax. +82 2 2211 6698 e-mail: sbe@lem.com

S&H Trading Rm.302 Eopmu A-dong. Chungang Yutong, 1258 Gurobon-dong, Guro-gu, Seoul, 152-721, Korea +82 2 2686 83 46 +82 2 2613 83 45 Tel. Fax. +82 2 2686 83 47 e-mail: snh@hinodekorea.co.kr

USA, Canada, Mexico LEM USA, Inc., Central Office 11665 West Bradley Road